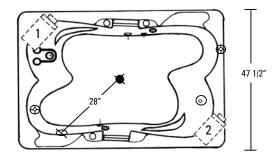
CHESAPEAKE



LUXURY SERIES MODEL # AI7148R



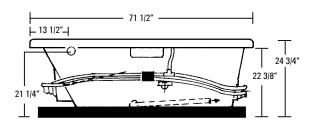


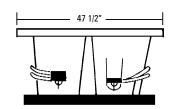


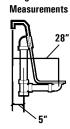












SPECIFICATIONS:

GENERAL SPECIFICATIONS:

Tub Size 71 1/2" x 47 1/2" x 24 3/4"

182 cm x 121 cm x 63 cm

Bathing Wells 48" long

32" wide

23" interior depth

Shipping Weight 237 lbs. / 107 kg **Tub Weight Filled** 1350 lbs. / 612 kg

Gallons to Overflow 139 gal. / 528 L Gallons to Operate 1 bather: 120 gal. / 454 L

2 bathers: 88 gal. / 333 L

ELECTRICAL SPECIFICATIONS:

1.75 HP; 12 AMP; 110V Pump 15 AMP; 110V, separate circuit Requirement

required protected w/ Class A GFCI

1.5 kW: 12.5 AMP: 110V **Optional Heater** Requirement 15 AMP; 110V, separate circuit

required protected w/ Class A GFCI

STANDARD EQUIPMENT:

8 Hydrotherapy Jets including:

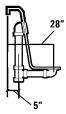
- 4 Full Size Pressure-Flo Hydrotherapy Jets
- 2 StressEaz Neck & Shoulder Therapy Jets

Aquatic Quality Features:

- 1.75 HP Run-Dry Pump with 20-Minute Timer
- Bath-Side On/Off Electronic Button
- "Quiet Pad" Anti-Vibration Pump Mount for Quiet Pump Operation
- 2 Color Matched Grab Bars
- 2 Arm Rests
- Twin Opposing Extra Deep Lounges
- Slip Resistant Floor
- Heat-bent Rigid PVC Piping for Optimum Sanitary Conditions
- Durable, Easy to Clean, Lucite® Cast Acrylic Surface
- Available in 8 Standard No-Charge Colors

UL & IAPMO Listed, Factory Tested

Rough-In Plumbing



- 2 Recessed Rotary Massage Jets

Limited Lifetime Warranty

OPTIONAL EQUIPMENT:

- · Chromatherapy LED Lighting
- · Comfort Pillow Oval or Rectangle
- Chrome, Polished Brass, Gold, Polished Nickel
- or Satin Nickel
- Grab Bar
 - White, Biscuit Chrome, Polished Brass, Gold, Polished Nickel, Satin Nickel or Oil Rubbed Bronze
- 1.5 kW Inline Maintenance Heater
- · Lift & Turn Waste and Overflow
 - Chrome, Polished Brass, Gold, Polished Nickel, Satin Nickel or Oil Rubbed Bronze
- · Cable Drive Waste and Overflow
- Chrome, Polished Brass, Gold, Polished Nickel, Satin Nickel, Oil Rubbed Bronze or Color Matched (Bone, White and Biscuit Only)
- 2 HP, 3-Speed Run-Dry Pump Upgrade
- **Optional Pump Location**
- **Remote Pump Location**
- Hand Held Jet Chrome or Polished Brass
- Premium Colors

All acrylic colors featured by Aquatic match the industry's leading fixture manufacturers.

Fax-On-Demand **Document # 1035**



The manufacturer accepts a 1/4" variance. There are variations on each tub and specifications are subject to change as we improve upon our product as required. The dimensions needed for site preparation and structure building should be measured from the tub; Aquatic Industries, Inc. assumes no responsibility for preparatory work. www.aguaticwhirlpools.com 800.555.5324